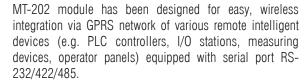
- GSM/GPRS packet transmission
- Integral GSM 850/900/1800/1900 modem with automatic login onto GPRS network
- Isolated serial communication port for external devices (RS-232/422/485)
- Programmable functions for data processing
- Standard communication protocols (MODBUS RTU/ ASCII, M-BUS, NMEA 0183)
- Built-in Master and Slave functionality
- FlexSerial mode for program based protocol handling
- Data mirror of external resources and event triggered transmission (unsolicited messaging)





MT-202 can be used as wireless, "transparent" serial port, but it can also play a role of a local Master querying periodically an external device for user defined resources (e.g. inputs, outputs, analog inputs, internal registers and flags). In such case MT-202 creates in memory a mirror of the external resources and detects alarms, state changes, analog value changes and fulfilled logic conditions incorporating raw and calculated values. Data are transmitted via GPRS according to user defined rules.

Industrial grade design, integral GSM/GPRS modem, user programming capabilities, attractive technical features and easy to use configuration tools - these are important advantages of MT-202 in applications of wireless telemetry, maintenance, diagnostic, control and automated meter reading (AMR).



#### Resources

- Isolated serial port RS-232/485/422
- User program accessible internal flags and registers:
  - 8192 internal 16-bit registers
  - 176 internal flags in binary output space
  - 256 internal retentive flags
  - 256 internal non-retentive flags
  - 12 independent internal timers
  - 32 special purpose flags for triggering alarm and event messages
- Firmware Flash memory with remote update capability
- Real Time Clock (RTC) with external synchronization functions
- Power backup detection input

#### **Functionality**

- Transmission modes:
  - GPRS packet transmission
  - SMS
  - CSD circuit switched data transmission (in modem mode only)
- Access to internal resources with standard MODBUS RTU protocol
- Intelligent packet routing and Multimaster operation in MODBUS mode
- · Packet routing in transparent mode
- Wireless serial port capability in transparent mode
- Event triggered GPRS transmission (usolicited messaging)
- Programmable logic functions using markers, timers, counters, diagnostic flags and registers for event triggering (data transmission, SMS and e-mail sending, setting values of markers and internal registers)
- Unsolicited messages triggered by change of marker state or fulfilled logic condition
- Time-based and event-based SMS messages
- Automatic update of dynamic fields in SMS message
- Functionality of local Master for slave devices connected to the serial communication port RS-232/422/485
- External resources mapping (mirroring) for event detection and triggering
- Programmable handling of non-standard communication protocols - FlexSerial mode
- MT2MT buffer for direct data sharing between MT-202, MT-101 and MT-102 telemetry modules.













RS-232

RS-232 /422/485



- Built-in data integrity and frame delivery checking
- "Watchdog" circuitry automatic reset in case of abnormal state
- Timers synchronized with RTC
- Local and remote (via GPRS) configuration, programming and firmware update
- Configurable security settings list of authorized IP addresses and telephone numbers, access passwords
- DIN rail mounting
- Power supply 12/24V DC, 24 V AC
- · Removable terminal blocks
- Diagnostic LEDs (module status, GSM transmission activity, GSM signal level, GPRS activity, serial communication activity)
- User-friendly configuration tools

#### General

Dimensions (length x width x height)	105 x 86 x 60 mm	
Weight	300 g	
Mounting	DIN Rail 35 mm	
Operating temperature	-20 to +65 °C	
Protection class	IP40	
Max. voltage at all connectors relative to device's GND.	60 Vrms max	

### **GSM/GPRS Modem**

Modem type	CINTERION		
GSM	QuadBand		
	(850/900/1800/1900)		
Frequency range:			
GSM 850	Transmitter: 824MHz – 849 MHz Receiver: 869 – 894 MHz		
EGSM 900	Transmitter: 880MHz – 915 MHz Receiver: 925 – 960 MHz		
DCS 1800	Transmitter: 1710MHz – 1785 MHz Receiver: 1805 – 1880 MHz		
PCS 1900	Transmitter: 1850 – 1910 MHz Receiver: 1930 – 1990 MHz		
Sender's peak power	33 dBm (2W) -		
GSM850/EGSM900	class 4 station		
Sender's peak power	30 dBm (1W) -		
DCS1800/PCS1900	class 1 station		
Modulation	0,3 GMSK		
Channel spacing	200 kHz		
Antenna	50 Ω		

## Power supply

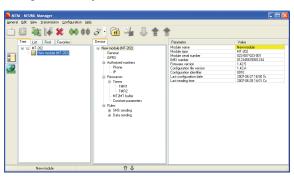
Voltage range (DC) 12,24V	10,8 – 36 V 18 – 26,4 Vrms		
AC (24V)			
Input current (A) (for 12V DC)	Idle 0,10	Active 0,60	Max 1,90
Input current (A) (for 24V DC)	ldle 0.06	Active	Max 1.00
(for 24V DC)	0,06	0,25	1,00

# **Supplementary information:**

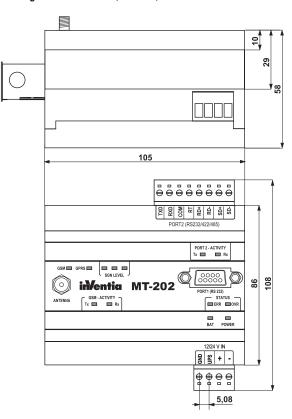


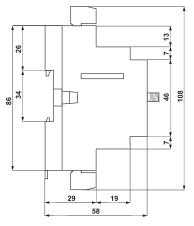
INVENTIA Sp. z o.o.
Poleczki 23, 02-822 Warsaw, POLAND tel.: +48 22 545-32-00, 545-32-01 fax: +48 22 643-14-21 inventia@inventia.pl, www.inventia.pl

## **Configuration utility**



### Drawings and dimensions (in millimeters)











INVENTIA complies with ISO 9001:2015 certified Quality Management System!

This project is co-financed by the EUROPEAN UNION from the European Regional Development Fund resources.